

2025 People Helping People Application Process

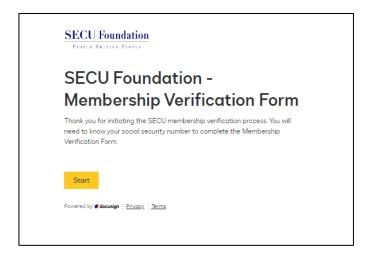
Thank you for your interest in SECU Foundation's *People Helping People* Scholarship. To be eligible to receive this award, a student must be a member of SECU or be eligible for membership through a parent or guardian at the time of applying. Please follow these step-by-step instructions to verify that you meet the membership eligibility requirement. If the student or parent/guardian is not a member but is eligible for membership, they may first request membership either at an SECU branch or through SECU's Member Services.

STEP 1: VERIFICATION PROCESS

1. Follow this link to get started (the link will become live on December 16th, 2024) or scan the QR code below: https://us.services.docusign.net/webforms-ux/v1.0/forms/a097bfd4f5c7aa512637fb5f90117a98



2. Click "Start" to begin the verification process (note, you will need to know your social security number or TIN number)



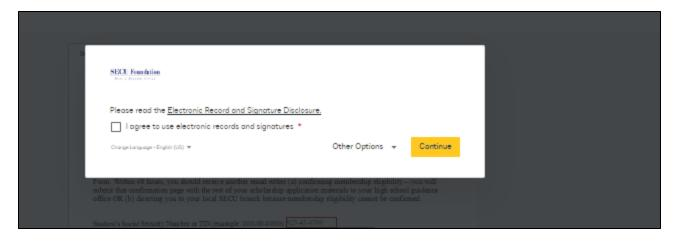
3. Next, fill out the required identifying information. (*Note: If you, as the student, are a member of SECU, you will answer "Yes" to the question "Are you a current member of SECU?" and you will only be filling out information about yourself. If you are not a member of SECU, you will also provide your parent/guardian's name and email address. Once you have filled out the required information, select "Next."

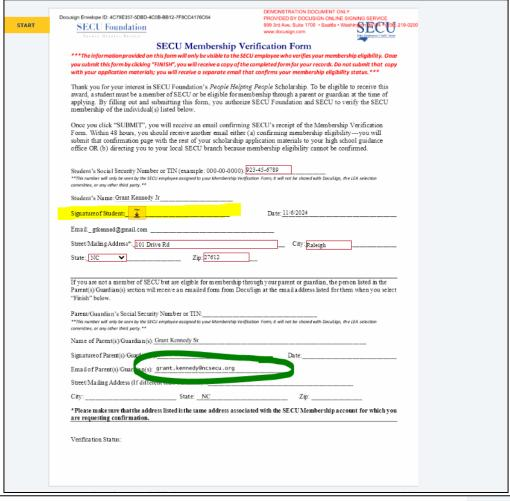


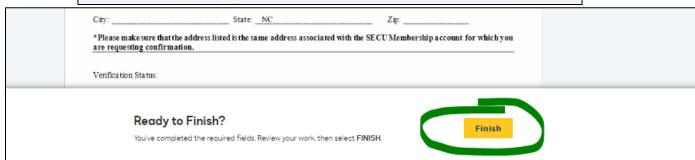
4. You will be taken to a page where you can confirm the information you entered by clicking "Next." (If something is incorrect, click "Back" and edit that information.)



5. The last step is to provide your signature on the DocuSign PowerForm. Click the box beside "I agree to use..." and then select "Continue." Then provide your signature underneath your name. (*Note: If you are using a parent/guardian for membership verification, their name and email address will appear at the bottom. You will not be able to edit any information on that half of the document. An email will be sent to your parent/guardian at the email address listed for them.








6. You will then receive confirmation that your form has been submitted.

Thank you

We've received your form. If you are using a parent/guardian to establish SECU membership eligibility, that person will receive a separate form from DocuSign (dse_NA4@docusign.net). Once they complete their form, your membership verification will be assigned to an SECU Member Services Employee and you should receive the result of your membership verification within 48 hours (the email will come from dse_NA4@docusign.net). You will select "View Completed Document" and download your confirmation letter.

If you are confirmed as meeting the eligibility requirement, you will also receive an email from SECUScholarshipEligibility@ncsecu.org that contains the link to the People Helping People Scholarship application.

(Again, if you are using a parent/guardian for membership confirmation, they will receive a verification form at the email address you listed for them. Only when they have completed their verification form and clicked "Finish" will everything be submitted to the MSS team for review.) This is what your parent/guardian's verification form will look like – they will fill in the information on the bottom half of the page and click "Finish")



7. Within 48 hours, you will receive an email from dse NA4@docusign.net (click "View Completed Document") that either (a) states that you meet the membership eligibility requirement - you will submit the attached PDF confirmation with the rest of your application materials (the confirmation will look like the image below) OR (b) states that SECU is unable to verify that you meet the membership eligibility requirement – in this case, you will be encouraged to visit your local SECU branch to find out if you or your parent/guardian is eligible to obtain an SECU membership. Once you have identified the cause for receiving the email stating you do not meet the membership eligibility requirement and fixed the issue, you may restart the Membership Verification process by clicking on the link again.

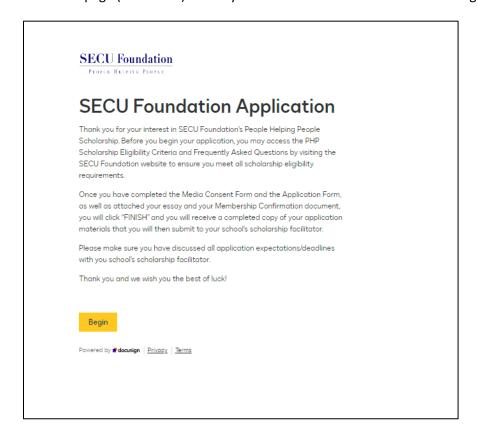
	2025 People Helping People Schola SECU Membership Confirma	
	name of (name of (name of (name of)	
Employee's Name: _		_
Employee's Signatur	e:	
Date:		
	THIS CONFIRMATION PAGE; TO YOUR COMPLETED APPLIF	CATION.
FROM	(MSS EMAIL ADDRESS).	
*Dlagge shock your S	pam/Junk folder before reaching out to SEC	U Foundation if you are having

Please note the following:

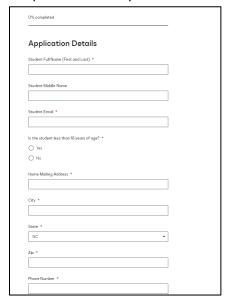
- The information you provide in the Membership Verification Form will only be seen by you and the SECU Member Support employee who verifies your membership eligibility (it will not be seen by DocuSign, your high school, or anyone else).
- The SECU Member Support team is available 24 hours a day, so you may submit your Membership Verification Form at any time that is convenient to you.
- If you receive an email stating that you do not meet the membership eligibility requirements and you believe this is an error, refer to the copy of your Membership Verification Form and make sure you entered each of the details correctly (ie. Social Security Number is correct; the address listed is the address associated with the SECU membership account; etc.). If these details were entered correctly, you are encouraged to visit your local SECU branch to discuss your membership eligibility.

STEP 2: APPLICATION, CONSENT FORM, AND ATTACHMENTS

Once you have been confirmed as meeting the membership eligibility requirement, you will receive a second email from SECUScholarshipEligibility@ncsecu.org providing the DocuSign PowerForm link to the *People Helping People* application; the link will take you to the home page (see below) where you'll read the instructions and click "Begin."




1. You will be required to answer a series of questions. Once you have answered the questions, click "Next."



2. Next, you will fill out the "Consent Form." First, agree to the electronic records and click "Continue." Read through the Consent Form and then click "Sign"

Doo	SECU Foundation France States Press				
	Please read the <u>Electronic Record and Signature Disclosure.</u> I agree to use electronic records and signatures *				
	Change Language - English (US) ♥	Other Options	*	Continue	
OUG	OTES:			_	



3. Now, you will review your answers to the application form (you can amend answers as needed) and upload the three required attachments: (1) Community Involvement Essay – How have you contributed to your community (community projects, mission work, or volunteerism)? Please give examples identifying type and length of service. Explain how these activities were significant opportunities for you. (2) College Acceptance Letter – To be eligible for the PHP Scholarship, you must plan to attend a UNC System university; for application purposes, the UNC System acceptance letter you attach does not have to be the UNC System university you ultimately attend (ie. if you have been accepted to UNC - Wilmington but you are waiting to hear back from your first choice, UNC – Chapel Hill, it is OK to attach your UNCW acceptance letter. If you are selected as a recipient, we will confirm which UNC System university you have chosen to attend); (3) Membership Confirmation Letter – This is the PDF you received from our MSS team that is referenced in the "Verification Process" section of this document.

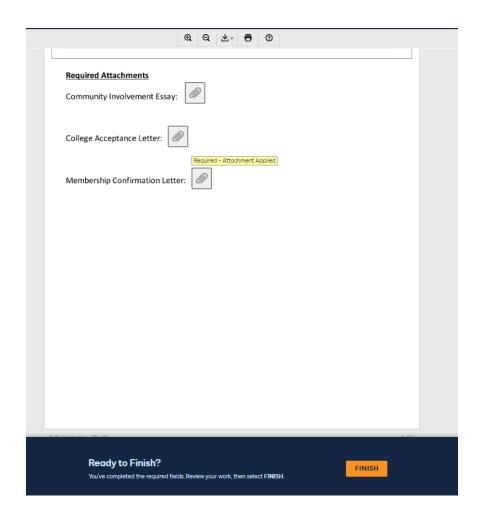
To upload a document, simply click on the yellow button containing an image of a paperclip, then click "Upload a File" and select the file you would like to attach. Once a document has been uploaded, the box will turn gray and no longer show a downward-pointing arrow. When all attachments have been uploaded, a "Finish" box will appear at the bottom of the page.



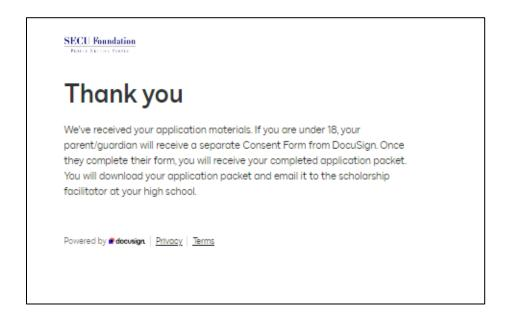
Application for High School Scholarship Program

Please complete all information on this form.
Personal Information First Name Grant Middle Name Last Name Kennedy Home Street Address/Mailing Address 101 Drive Rd City Cary State
Telephone # (Example: 000-000-0000) Zip Code 27511 999999999 Gender: Male Race/Ethnicity: GPA - Weighted GPA - Unweighted Permanent E-mail gtkenned@gmail.com Have you submitted your FAFSA? Yes Demonstrated Financial Need? How many college credits will you have upon completion of high school (via community college classes and/or AP exams)? If your parent/ guardian works in the public sector field, which area? Are you a first-generation university student? How many of your immediate family members are currently enrolled in a college? College Work Study
Full Time Work
Loan
Personal Savings Please choose all applicable financing methods you Family Assistance Part-Time Work are using to pursue your education: Pell Grant Scholarship Other University Information University Attending (Attach Copy of Acceptance Letter) North Carolina State University
Intended Major High School Information High School Name Cary High High School Street Address City Cary School District Zip Code 27511 State Wake Contact Person for High School Contact Person E-mail joe@cary.edu

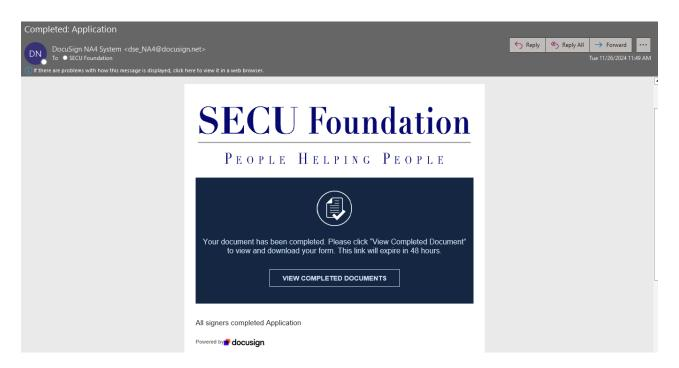
	COMMUNITY INVOLVEMENT ESSAY					
	he purpose of the "People Helping People" Scholarship is to recognize leadership, integrity, and communit involvement in addition to academic achievement.					
e	fow have you contributed to your community (community projects, mission work, or volunteerism)? Please giv xamples identifying type and length of service. Explain how these activities were significant opportunities fo ou.					
P	Please attach your essay response below:					
	Community Involvement Essay:					
	College Acceptance Letter:					



4. When you click "Finish", you'll receive confirmation that your materials have been submitted (see image below)



5. If you selected that you are 18 or over for the Consent Form section, you should immediately receive an email from dse NA4@docusign.net that looks like this:



You will click on "View Completed Documents" which will take you to your application in DocuSign; you can click the download icon at the top of the screen, select "Combined PDF", and then save the download as a PDF.



If you selected that you are under 18 and you provided the name/email address for a parent/guardian, once you click "Finish" on your application they will be emailed their own Consent Form from dse NA4@docusign.net; once

your parent/guardian fills out their own Consent Form and clicks "Finish" the completed application will be emailed to you and you'll follow the steps above.

6. Once you have downloaded/saved your application packet, you will submit the packet to your school counselor.